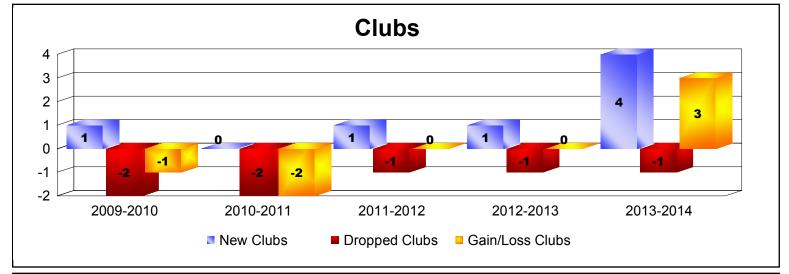
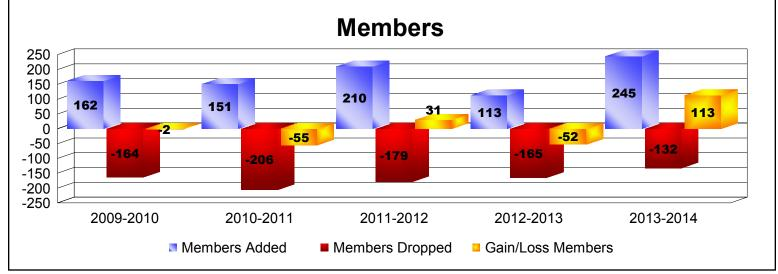
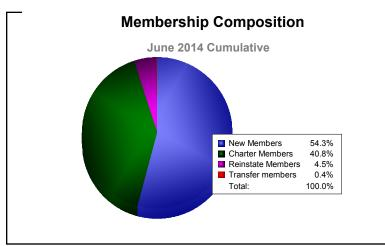
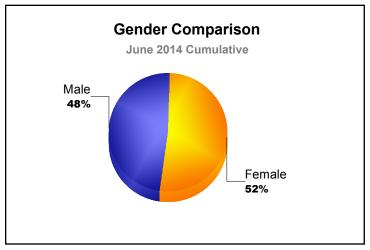
District B 8 As of June 2014 Cumulative

Year	New Clubs	Dropped Clubs	Gain/ Loss Clubs	New Members	Charter Members	Reinstate Members	Transfer Members	Total Member Added	Total Members Dropped	Gain/ Loss Members
2009-2010	1	-2	-1	123	21	15	3	162	-164	-2
2010-2011	0	-2	-2	103	0	43	5	151	-206	-55
2011-2012	1	-1	0	111	21	77	1	210	-179	31
2012-2013	1	-1	0	85	26	2	0	113	-165	-52
2013-2014	4	-1	3	133	100	11	1	245	-132	113
Average	1	-1	0	111	34	30	2	176	-169	7









MBR0065 Page 1 of 1 9/2/2014 12:32:33PM